

# TLS5FT Tropical Compressor R134a 220-240V 50Hz

### General

Code number	102G4524
Approvals	EN 60335-2-34
Compressors on pallet	125

# Application

Application	LBP			
Frequency	Hz	50	60	
Evaporating temperature	°C	-35 to -10	_	
Voltage range	V	187 - 254	_	
Max. condensing temperature continuous (short)	°C	60 (70)	_	
Max. winding temperature continuous (short)	°C	125 (135)	_	

### **Cooling requirements**

Hz	50			60			
	LBP	MBP	HBP	LBP	MBP	HBP	
	S	_	_	_	_	_	
	S	_	_	_	_	_	
	S	_	_	-	-	_	
	Hz	LBP S S	LBP MBP S - S -	LBP   MBP   HBP   S   -   -	LBP   MBP   HBP   LBP   S   -   -   -	LBP   MBP   HBP   LBP   MBP   S   -   -   -   -	

Remarks on application: In capillary tube systems where non-equalized pressures may occur at compressor start, or in areas with short power supply drop-outs, a starting capacitor can be used for ensuring a successful start (CSIR).

# Application TLS5FT SECOP Blue stripe R134a SUCTION Approvals Barcode on white background Yellow background Country of origin or manufacturer SECOP R134a Made by Secop

S = Static cooling normally sufficient

= Oil cooling

F<sub>1</sub> = Fan cooling 1.5 m/s (compressor compartment temperature equal to ambient temperature)

F<sub>2</sub> = Fan cooling 3.0 m/s necessary

SG = Suction gas cooling normally sufficent

= not applicable in this area

### Motor

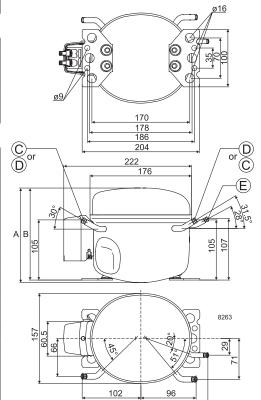
Motor type	RSIR/CSIR				
LRA (rated after 4 sec. UL984), HST   LST	Α	5.7	5.4		
Cut in Current, HST   LST	Α	5.7	9.7		
Resistance, main   start winding (25°C)	Ω	14.5	14.8		

#### Design

Displacement	cm <sup>3</sup>	5.08
Oil quantity (type)	cm <sup>3</sup>	180 (polyolester)
Maximum refrigerant charge	g	400
Free gas volume in compressor	cm <sup>3</sup>	1790
Weight without electrical equipment	kg	7.5

### **Dimensions**

Height	mm	A 173
		B 169
		B1 –
		B2 –
Suction connector	location/I.D. mm   angle	C 6.2   30°
	material   comment	Cu-plated steel   Al cap
Process connector	location/I.D. mm   angle	D 6.2   31.5°
	material   comment	Cu-plated steel   Al cap
Discharge connector	location/I.D. mm   angle	E 5.0   28°
	material   comment	Cu-plated steel   Al cap
Oil cooler connector	location/I.D. mm   angle	F –
	material   comment	_
Connector tolerance	I.D. mm	±0.09, on 5.0 +0.12/+0.20
Remarks:		

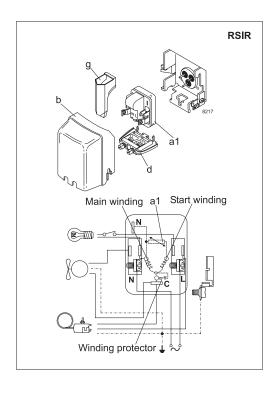


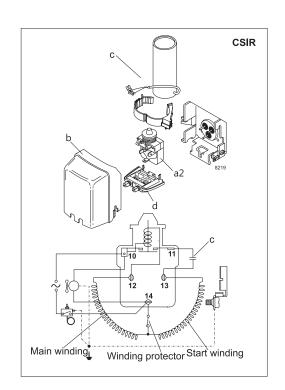
## **EN 12900 Household (CECOMAF)** 220V, 50Hz, static cooling, PTC consumption incl.

Evap. temp in °C	-45	-40	-35	-30	-25	-23.3	-20	-15	-10	-6.7	-5	0	5	7.2	10	15	20
Capacity in W			47.8	70.7	98.0	109	131	170	216								
Power cons. in W			84.5	99.2	114	120	131	147	165								
Current cons. in A			0.96	0.98	1.01	1.02	1.05	1.10	1.15								
COP in W/W			0.57	0.71	0.86	0.91	1.00	1.15	1.30								

ASHRAE LBP 220	V, 50Hz, static cooling, PTC consumption incl
----------------	---

Evap. temp in °C	-45	-40	-35	-30	-25	-23.3	-20	-15	-10	-6.7	-5	0	5	7.2	10	15	20
Capacity in W			58.9	87.2	121	134	161	209	267								
Power cons. in W			84.5	99.2	114	120	131	147	165								
Current cons. in A			0.96	0.98	1.01	1.02	1.05	1.10	1.15								
COP in W/W			0.70	0.88	1.06	1.12	1.24	1.42	1.61								





Accessories for	TLS5FT	Figure	Code number
PTC starting device	6.3 mm spade connectors	-4	103N0011
	4.8 mm spade connectors	a1	103N0018
Starting relay	6.3 mm spade connectors	a2	117U6000
Start capacitor 60 µF	6.3 mm spade connectors	С	117U5014
Cover		b	103N2010
Cord relief		d	103N1010
Protection screen for P	ГС	g	103N0476

Test conditions	EN 12900/ CECOMAF	ASHRAE
Condensing temperature	55°C	55°C
Ambient temperature	32°C	32°C
Suction gas temperature	32°C	32°C
Liquid temperature	no subcooling	32°C

Mounting accessories		Code number
Bolt joint for one comp.	Ø: 16 mm	118-1917
Bolt joint in quantities	Ø: 16 mm	118-1918
Snap-on in quantities	Ø: 16 mm	118-1919

Secop accepts no responsibility for possible errors in catalogs, brochures, and other printed material. Secop reserves the right to alter its products without notice. This also applies to products already on order provided that such alterations can be made without subsequential changes being necessary to specifications already agreed. All trademarks in this material are the property of the respective companies. Secop and the Secop logotype are trademarks of Secop GmbH. All rights reserved. www.secop.com